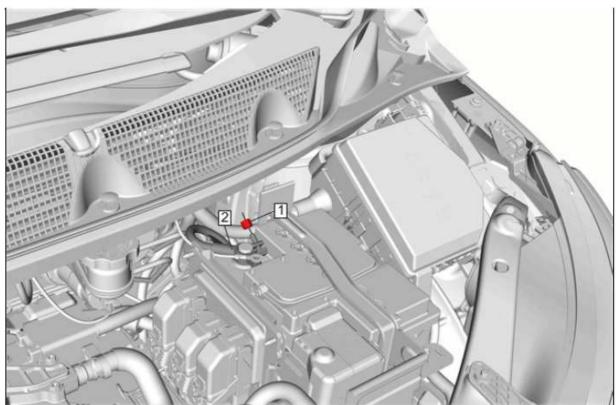
Internet without OnStar with any 4G LTE SIM card.

We need upgrade the K73 Telematics Communication Interface Control Module.

1. Disconnect battery.



Battery Negative Cable Disconnection and Connection

Battery Negative Cable Disconnection and Connection

Component Name

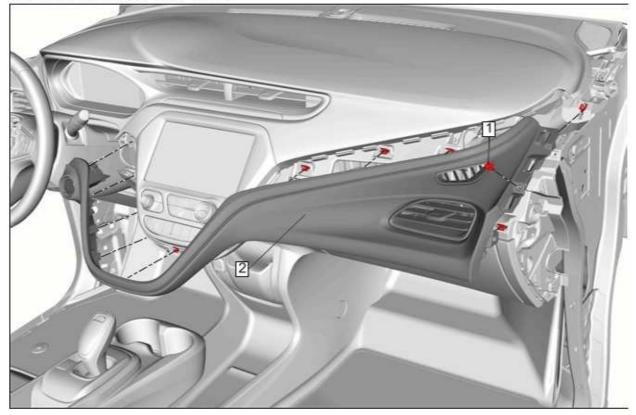
Callout Preliminary Procedures

1. Turn the ignition OFF.

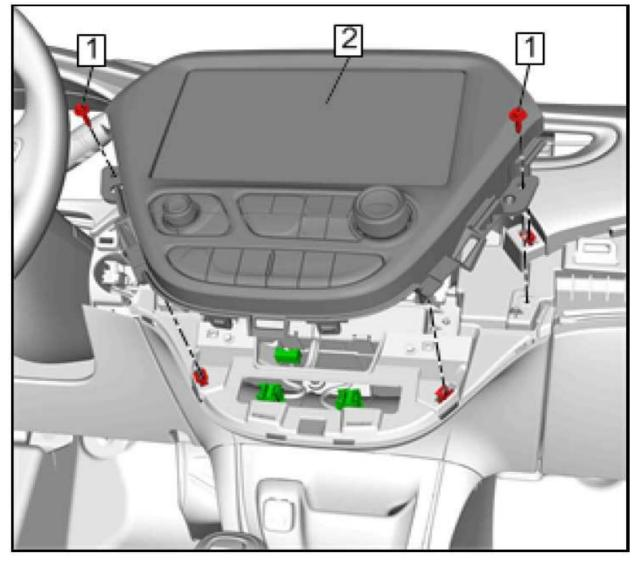
2. Disconnect and remove all 12V battery chargers and the AC charger cable from the hybrid battery charger receptacle.

2. Instrument Panel Trim Plate Removal.

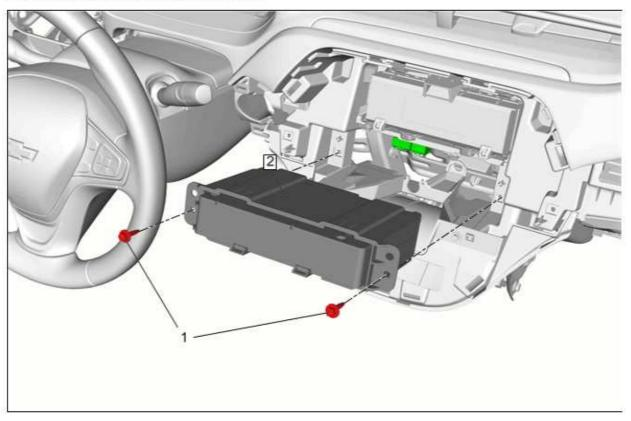
Instrument Panel Trim Plate



3. P17 Info Display Module Removal.



4. K73 Telematics Communication Interface Control Module Removal.




Communication Interface Module

5. Unscrews 4 bolts.




6. Remove the top case.



7. Remove the main board.




8. It is necessary to carefully remove 4 zero ohm resistor and solder them according to the photo.



9. You must purchase a SIM card holder according to the photo.



10. Solder the SIM card holder, be careful.



- 11. Insert in holder 4G LTE SIM card without pin-code.
- 12. Reassemble everything in reverse order.

Check the 4G LTE connections.



Connect to the hot spot and check internet speed connection.

